# **4000** & 1000/2000 SERIES



## CLEARVIEW

## PATIO DOORS

Clearly The Right Choice

## 1000/2000 Series – Standard Features

Whether you are winterizing your summer cottage, adding a storm to your existing single door, or need a door to a pool room or solarium, the 1000 Series patio storm door is the answer. A summer place may call for our 2000 Series two panel door with a screen, in certain cases you may also add this door if your existing door does not have a screen.





Screen Inserts: All screen doors are optional.

2000 Series - Trailer Package

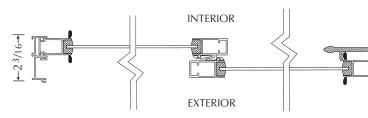
Clearview manufactures trailer doors for recreational vehicles and park model homes.

This door comes with a nailing flange which provides a complete and attractive finish.

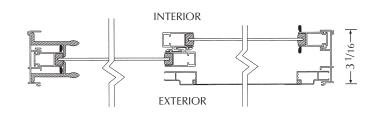


2000 Series - Three Season Room

### **1000 SERIES TOP VIEW**



#### 2000 SERIES TOP VIEW



## 4000 Series – Standard Features

For over two decades the 4000 Series four panel thermally-broken patio door continues to be reliable and efficient. Whether for new construction or remodeling the 4000 Series door will not disappoint. The unique design allows for easy cleaning and fully protects the screen. The air space between the panels is proven to be the most effective insulator.

#### **Standard Features:**

- Frame is thermally broken with PVC thermal break which reduces condensation.
- High strength 6063-T5 aluminum
  extrusion
  provents warning, twisting and howin
- prevents warping, twisting and bowing.
- Full perimeter, double weatherstrip reduces water and air infiltration.
- Each panel is equipped with two adjustable steel rollers for easy squaring.
- Panels contain tempered safety glass which can be substituted with a thermal unit.
- Two fixed panels and two operable panels.
- Aluminum screen with fiberglass mesh, and four adjustable rollers.
- Complete with (2) locks with night safety latch and recessed steel keeper.
- Fully reversible can be assembled to slide left or right or both.





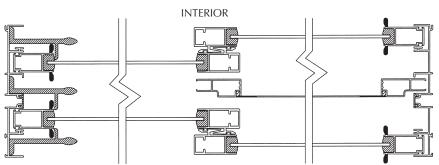


## Security Options:

With advancing technology, patio doors are no longer an easy target for break-ins. Security bars, security kick locks, and anti-lift blocks can be used to prevent break-ins.

For more info, please call your local Clearview dealer.

#### **4000 SERIES TOP VIEW**



#### **Performance Ratings:**

	510	1 11	111 T
Air Infiltration:	A1	A3	A3
Water Infiltration:	B1	B2	B4
Windload Resistance:	C1	C2	C1 (C3)
Ease of Operation:	E3	E3	E3
Forced Entry:	F1	F1	F1
Temperature Index:	I40	I54	I54

STD

ЦD

LD.

## 4000 and 1000/2000 Series – Features and Options

#### Features and Options: 4000 Series

#### **Standard Features**

- Baked enamel finish
- Heavy duty adjustable plated steel rollers
- Full perimeter double weatherstrip

#### Options

- Security bar
- Security pin
- Key lock

Size

5064

5068

6068

7068

8068

9068

9068

10068

12068

- Trailer flangeHeavy duty aluminum screen mesh
- All panels operating
- Sill extensions
- Two colour doors
- Custom sizes avaialable
- Screen inserts (all screen doors)

1000 Series (Frame depth 2 3/16", no screen)

Frame Size (in.)

591/2 x 755/8

591/2 x 795/8

711/2 x 795/8

831/2 x 795/8

951/2 x 795/8

1055/8 x 795/8

1077/8 x 795/8

118<sup>1</sup>/<sub>2</sub> x 79<sup>5</sup>/<sub>8</sub>

1415/8 x 795/8

2000 Series (Frame depth 3 1/8", comes with screen)

4000 Series (Frame depth 5<sup>3</sup>/<sub>4</sub>, comes with screen)

#### **Standard Screen Sizes (in.)** (Custom screens available)

30<sup>1</sup>/4 x 78 5' door 36<sup>1</sup>/4 x 78 6' door 48<sup>1</sup>/4 x 78 8' door

#### Standard Glass Sizes (in.)

27<sup>3</sup>/<sub>8</sub> x 73<sup>5</sup>/<sub>8</sub> 5' door 33<sup>3</sup>/<sub>8</sub> x 73<sup>5</sup>/<sub>8</sub> 6' door 45<sup>3</sup>/<sub>8</sub> x 73<sup>5</sup>/<sub>8</sub> 8' door

#### **Glass Options**

- Insulating glass 5/8 O.T.

Exterior View

XO or OX

XOO or OOX

ОХО


OXXO

XOO or OOX

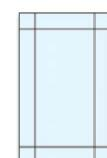
OXO

OXXO

- Low "E" glass
- Bronze/Grey glass
- V-groove glass
- Grille bars (PVC)



3 x 5 Colonial



3 x 3 Prairie

x 76

x 80

x 80

x 80 x 80

x 80

x 80

80

x 80

Rough Opening (in.)

60

60

72

84

96

108<sup>1</sup>/2 x

142<sup>1</sup>/4 x 80

144<sup>1</sup>/<sub>2</sub> x 80

106

119

143



Light Bronze Metallic K70632

Hickory K31202



## K70634

Flat Black K90212





Standard Handle and Lock Set





Security Options: Security Pin or Security Bar

12068 143<sup>7</sup>/8 x 79<sup>5</sup>/8 12068 142<sup>1</sup>/2 x 79<sup>5</sup>/8

Configuration: X = Operator, O = Fixed

Notice: Due to Clearview's continuous product development, specifications are subject to change without notice. Please contact an authorized dealer or Clearview Industries Ltd. to confirm the most recent specifications.

Authorized Distributor:

10 Year Limited Warranty on Insulating Glass Units.

10 Year Limited Warranty on Vinyl Components.

2 Year Limited Warranty on Hardware.



Member: BILD, CRVA, NFRC

**www.clearview.on.ca** e-mail: sales@clearview.on.ca